



COMPACT COMFORT AND LUXURY







Melbourne on web

Scan QR code to view



#### **TOP FEATURES**

Scan QR code for more information

- Mercedes-Benz® 3500 chassis with 170 in. wheelbase
- V-6 Turbo 188 HP diesel engine with electronic fuel injection and 325 ft.-lb. torque
- One-piece, seamless, fiberglass front cap
- 13,500 BTU A/C
- Electric patio awning with LED lights
- Frameless windows
- Backup and side-view cameras
- Sony<sup>®</sup> infotainment center with Apple<sup>®</sup> CarPlay<sup>™</sup> and Android Auto<sup>™</sup>
- Swivel driver and passenger seats
- · Hardwood cabinet doors and drawers


**STANDARD GRAPHICS** 

- LED-lit fascia
- 8 cu. ft. gas/electric refrigerator

#### **HUNTINGTON**









BEDSPREAD

**BEDROOM ACCENT** 





PINEHURST FULL-BODY PAINT



Ext. Lgth: 25' 2" Wheelbase: 170" GVWR: 11,030 lbs.







Ext. Lgth: 25' 2" Wheelbase: 170" GVWR: 11,030 lbs.





Ext. Lgth: 25' 2" Wheelbase: 170" GVWR: 11,030 lbs.

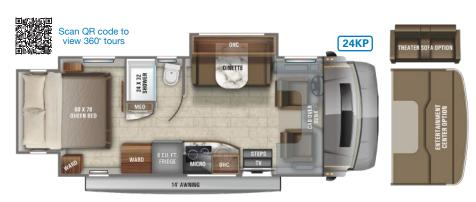






WATERVILLE FULL-BODY PAINT

# MELBOURNE PRESTIGE




Ext. Lgth: 25' 2" Wheelbase: 170" GVWR: 11,030 lbs.

### **TOP FEATURES**

Scan QR code for more information

- Upgraded Mercedes-Benz® 3500 chassis with 170 in. wheelbase
- V-6 Turbo 188 HP diesel engine with electronic fuel injection and 325 ft.-lb. torque
- One-piece, seamless, fiberglass front cap with automotive-bonded, panoramic window and power shade
- One-piece, seamless, fiberglass roof
- 15,000 BTU low-profile A/C
- Girard® armless patio awning with LED light strip
- Aluminum skirt-hung baggage doors
- Backup camera
- 10.25 in. integrated Mercedes-Benz® infotainment center with GPS
- Ultraleather® swivel driver and passenger seats
- Tecnoform® high-gloss cabintry
- High-gloss hardwood fascia
- Custom-molded ABS surround in cab-over area
- 6 cu. ft. gas/electric/12V refrigerator
- Truma Aqua-Go® Comfort Plus tankless water heater
- · Standard full-body paint

## **HUDSON**




SOFA/DINETTE



BEDSPREAD

**BEDROOM ACCENT** 





Ext. Lgth: 25' 2" Wheelbase: 170" GVWR: 11,030 lbs.




24RP DINETTE 24 X 32 SHOWER 60 X 75 QUEEN MURPHY BED

Ext. Lgth: 25' 2" Wheelbase: 170" GVWR: 11,030 lbs.



Ext. Lgth: 25' 2" Wheelbase: 170" GVWR: 11,030 lbs.



**DAWN FULL-BODY PAINT** 



**DUSK FULL-BODY PAINT** 



Scan QR code to view Melbourne Prestige on web



TWILIGHT FULL-BODY PAINT







| MODEL                 | FLOORPLAN | EXTERIOR<br>LENGTH | EXTERIOR<br>WIDTH | EXTERIOR<br>HEIGHT<br>(WITH A/C) | INTERIOR<br>HEIGHT | WHEEL<br>BASE | FRESH WATER<br>CAPACITY<br>(GAL.) | GRAY WASTE<br>WATER<br>CAPACITY (GAL.) | BLACK WASTE<br>WATER<br>CAPACITY (GAL.) |
|-----------------------|-----------|--------------------|-------------------|----------------------------------|--------------------|---------------|-----------------------------------|--|---|
| MELBOURNE             | 24K       | 25′ 2″             | 96"               | 11′ 5″                           | 83"                | 170"          | 43                                | 31                                     | 31                                      |
|                       | 24L       | 25′ 2″             | 96"               | 11′ 5″                           | 83"                | 170"          | 43                                | 31                                     | 31                                      |
|                       | 24T       | 25′ 2″             | 96"               | 11′ 5″                           | 83"                | 170"          | 43                                | 31                                     | 31                                      |
| MELBOURNE<br>PRESTIGE | 24KP      | 25′ 2″             | 96"               | 10′ 11″                          | 80"                | 170"          | 43                                | 31                                     | 31                                      |
|                       | 24LP      | 25′ 2″             | 96"               | 10′ 11″                          | 80"                | 170"          | 43                                | 31                                     | 31                                      |
|                       | 24RP      | 25′ 2″             | 96"               | 10′ 11″                          | 80"                | 170"          | 43                                | 31                                     | 31                                      |
|                       | 24TP      | 25′ 2″             | 96"               | 10′ 11″                          | 80"                | 170"          | 43                                | 31                                     | 31                                      |

**SPFCS** 







#### THE JAYCO DIFFERENCE

- 1. One-piece seamless fiberglass front cap for increased durability and protection
- 2. 750 lb. overhead bunk capacity offers nearly 250 lbs. more than the industry average for greater safety and peace of mind
- 3. Integrated electric step maximizes ground clearance and floor space
- **Integrated third brake light** improves safety on the road
- Stronghold VBLTM vacuum-bonded, laminated floor, sidewalls and roof
- Frameless windows make exterior maintenance easier than ever and give the unit a sleek, modern look



Coach-Net A year's access to Coach-Net™—the country's largest RV emergency road service.

# TRAVEL WITH CONFIDENCE • NO ONE OFFERS A BETTER WARRANTY

At Jayco, we build our RVs to handle every adventure, then back them with our industry-leading 2+3 limited warranty. Our 2-year limited warranty has you covered for 2 camping seasons. That's 730 days. In addition, our 3-year structural limited warranty has you covered for 3 camping seasons or 1,095 days. You won't find a better limited warranty in the business, because the only strings that we attach are those that deliver the ultimate in reliability. That's the Jayco difference. So go explore. For a copy of our 2-year limited + 3-year structural limited warranty with complete terms and conditions, please contact your local Jayco dealer



Jayco, Inc. | P.O. Box 460 | Middlebury, IN 46540 @ RYLA

See dealer for further information and prices. All information in this brochure and on www.jayco.com is the latest available at the time of publication approval. Jayco reserves the right to make changes and to discontinue models without notice or obligation. Photography may show optional equipment or props used for decoration purposes only. RVs built for sale in Canada may differ to conform to Canadian codes, JAYCO and the JAYCO BIRD IN FLIGHT are registered trademarks of Jayco, Inc. Printed in USA 10/20 ©2020 Jayco, Inc.

From the sales experience to service after the sale, we consider our dealers to be an important part of the Jayco family. Establishing a solid relationship with your local Jayco dealer is a key component in the enjoyment of your new Jayco. By purchasing from a local dealer, you will have a convenient location for sales, parts and service support. We hope you consider them a part of your camping family.

Meet your Jayco Dealer

